Access SFPL Genealogy Databases

Ancestry • MyHeritage • HeritageHub

Daniel Matsumoto
SFPL eResources Librarian

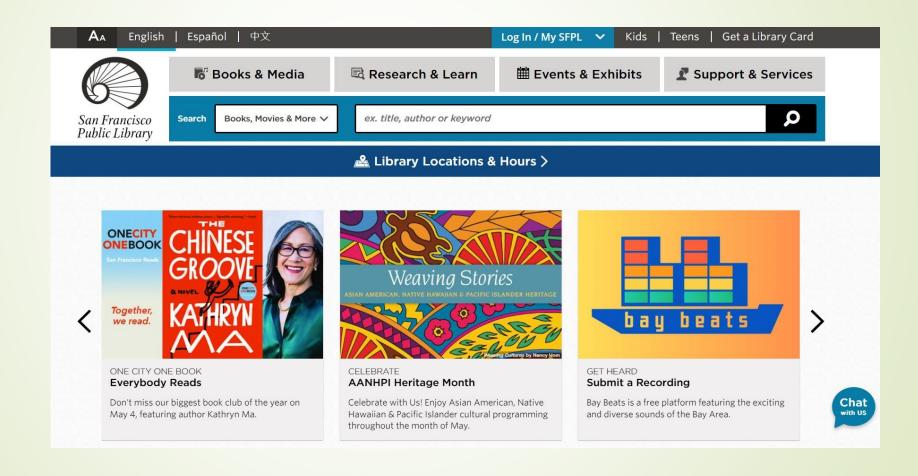
Get Free SFPL Card

- Register at any SF Library location.
- Start process online and receive card at any SF Library location.
- Bring official photo ID and proof of California residency.

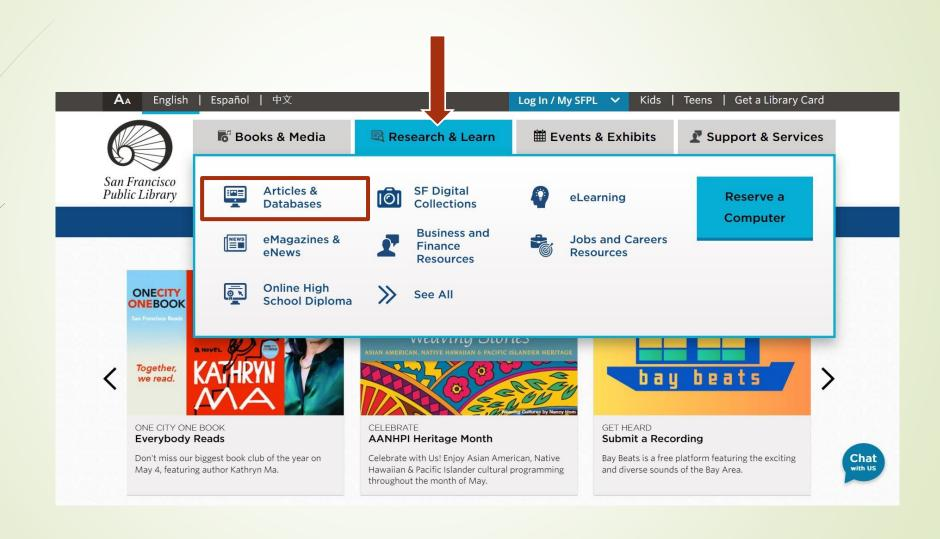
THE BEST THINGS IN LIFE ARE FREE.



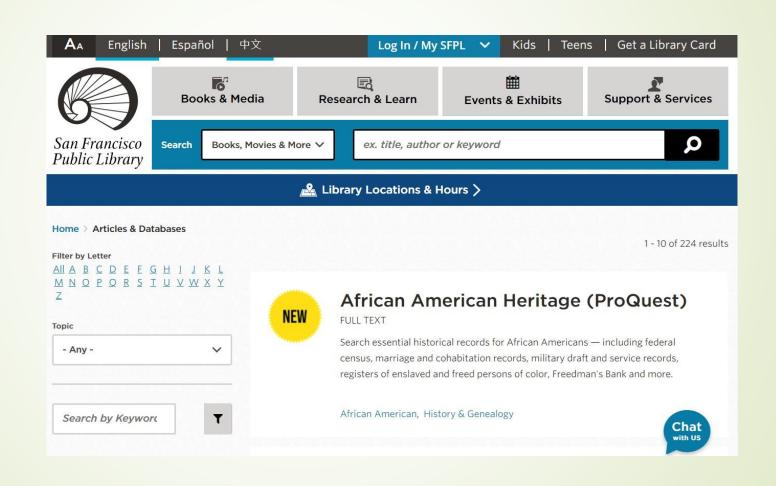
Go to SFPL.org



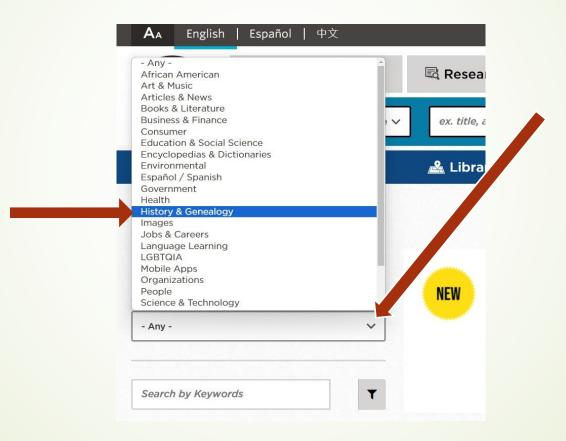
Research & Learn > Articles & Databases



Articles & Databases



Articles & Databases



The topic filter will be on the left side of the page.

Ancestry Library Edition



Ancestry Library Edition (ProQuest)

FULL TEXT Pre-1790 present

Ancestry Library Edition is only accessible on computers at the Main Library and Branches.

Genealogical and historical research resources. Includes census, military, court, land, probate, church records, directories, passenger lists and more. To learn the differences between *Ancestry Library Edition* and *Ancestry.com*, please see our <u>FAQ</u>.

- How do I use Ancestry Library Edition? (YouTube)
- Ancestry Library Edition Search Tips

Related: <u>HeritageQuest Online, Fold3 Library Edition, MyHeritage Library Edition, My China</u> <u>Roots</u> and <u>HeritageHub Obituaries & Death Notices</u>

History & Genealogy, African American

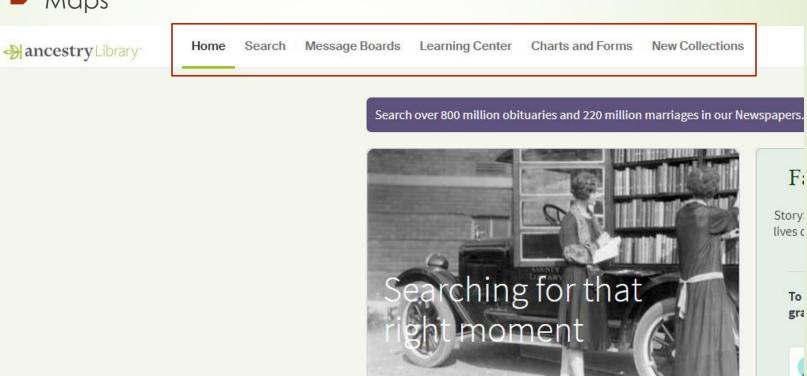
Main Library, Anza, Bayview/Linda Brooks-Burton, Bernal Heights, Chinatown/Him Mark Lai, Eureka Valley/Harvey Milk Memorial, Excelsior, Glen Park, Golden Gate Valley, Ingleside, Marina, Merced, Mission, Mission Bay, Noe Valley/Sally Brunn, North Beach, Ocean View, Ortega, Park, Parkside, Portola, Potrero, Presidio, Richmond/Senator Milton Marks, Sunset, Treasure Island, Visitacion Valley, West Portal, Western Addition, Virtual Library, Bookmobiles / Mobile Outreach

Click "Ancestry Library Edition" text to access on computers at Main Library or Branches.

Ancestry Library – Getting Started

Learning Center (good place to start)

- Research Guides
- Maps



Use navigation menu at the top of the page.

Ancestry Library – Getting Started



Use the search form to do a quick search.

Ancestry Library – Key Collections

SEARCH CENSUS



Find ancestors in the complete set of U.S. Federal Census images from 1790-1950, including name indexes.

Search Now

SEARCH VITALS



When did those significant life changing events happen in your ancestors life? Search our Vital Records to find out.

Search Now

SEARCH MILITARY



Did your ancestors serve in the Military? Our collection of military records holds the answers.

Search Now

SEARCH IMMIGRATION



When did your ancestors arrive in the U.S.? And how did they get here? Search our passenger lists and other immigration records to learn more.

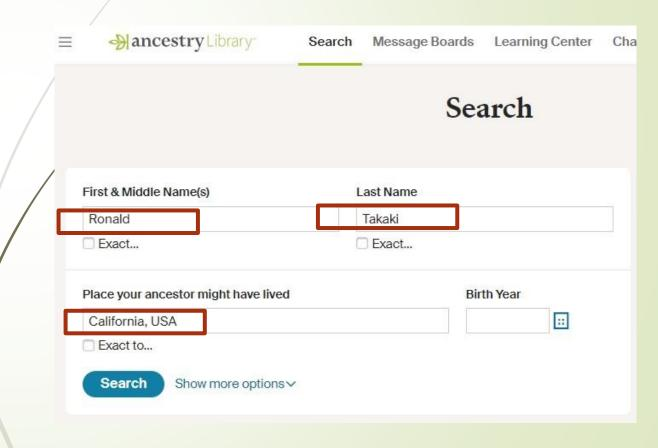
Search Now


Choose a specific collection to search.



Ronald Takaki, local academic historian & author

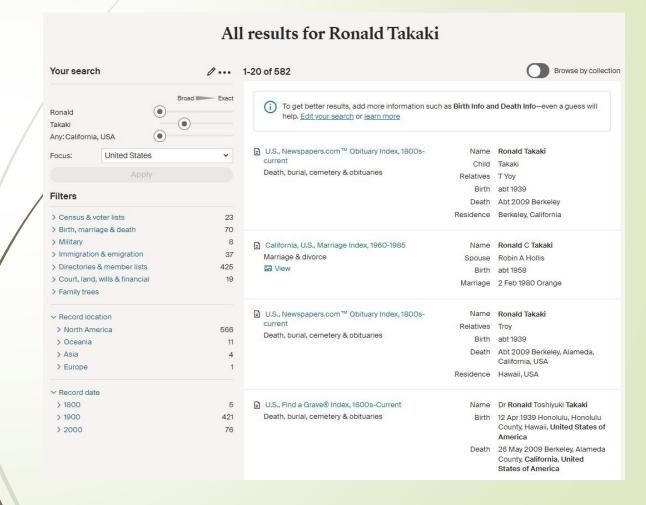
Ancestry Library – Example Search



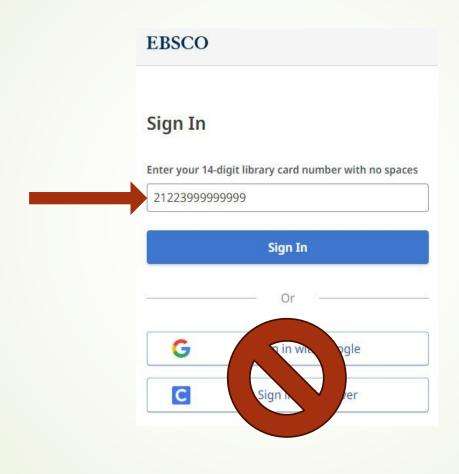


Ronald Takaki

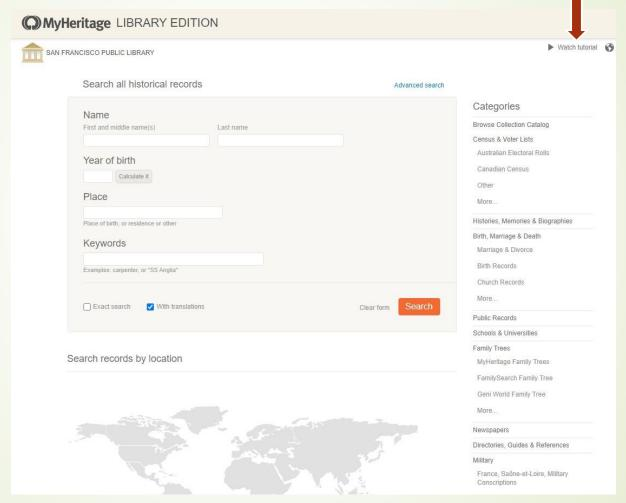
Ancestry Library – Example Search



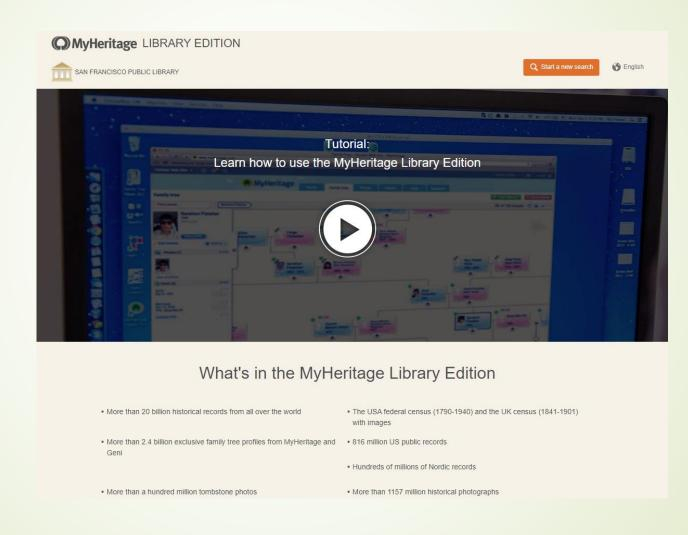








Click the "Watch tutorial" link to learn more about MyHeritage.




MyHeritage - Key Collections

- U.S. & U.K. Census
- Nordic records (Scandinavia, Finland, Iceland, etc.)
- U.S. Public Records
- Jewish Chronicle historical newspaper (exclusive)

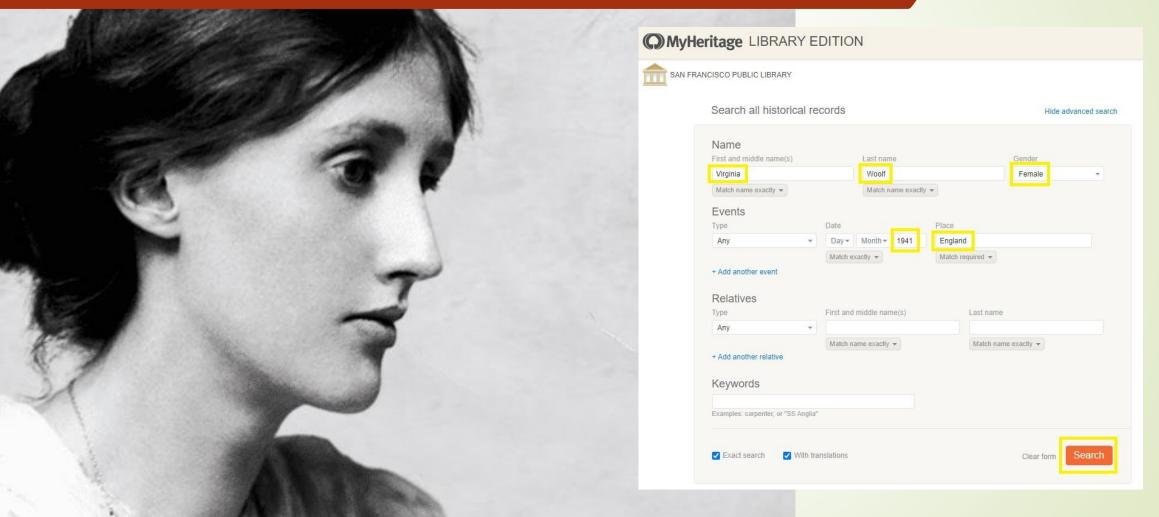
Census Bureau

This Photo by Unknown Author is licensed under CC BY-SA

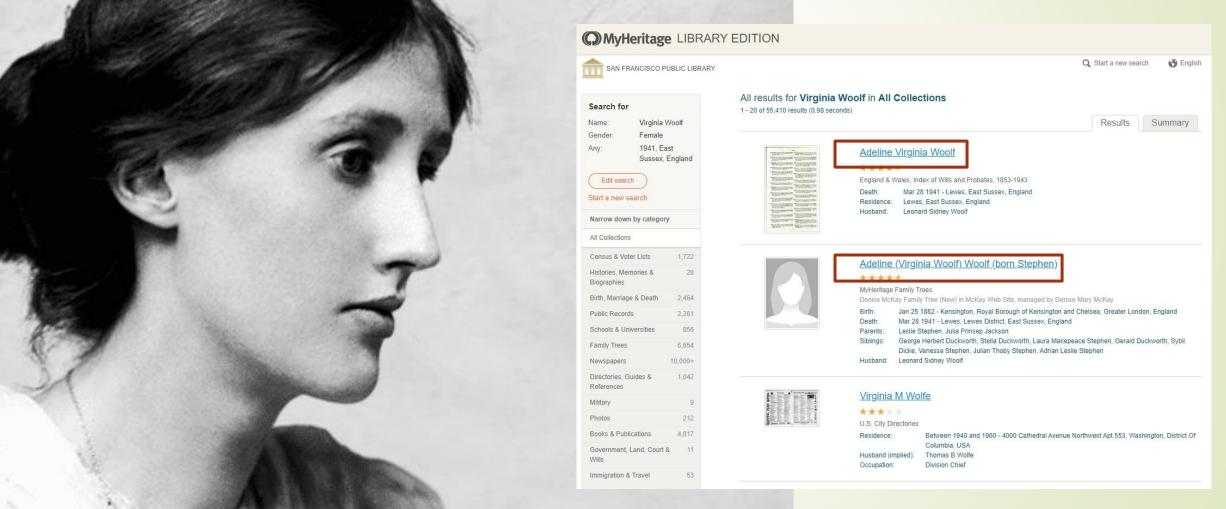




MyHeritage – Sample Search

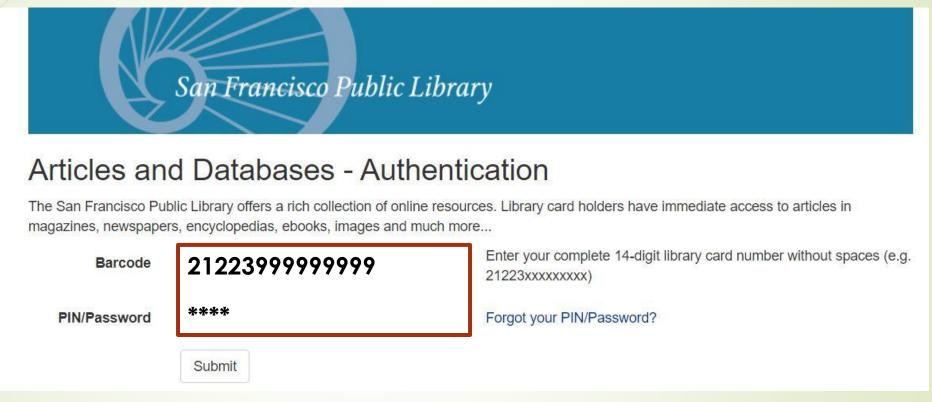


MyHeritage – Sample Search





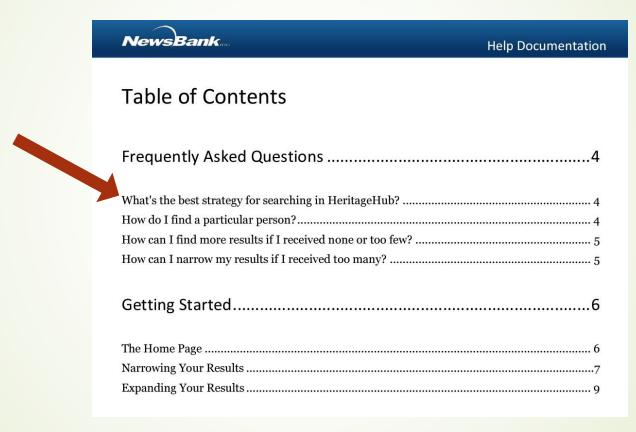
Log in with SFPL Card Number & PIN



Type your 14-digit card number without spaces or dashes, and your PIN/password.



Click "Help" to see Table of Contents.



Click "What's the best strategy for searching in HeritageHub?"

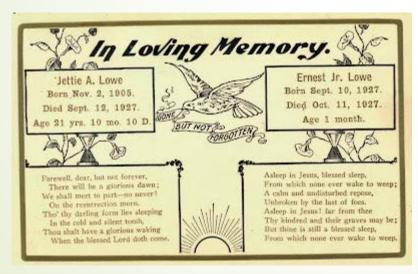
What's the best strategy for searching in HeritageHub?

Envision a funnel, wide at the top, narrow at the bottom. This is the search strategy, the funnel.

- ★ 1. First, try searching just a last name.
- ★ 2. Narrow search results using filters on the left. Try the graphic timeline first because you can immediately narrow the search further. Select the decade you think was appropriate for the death date. You can quickly see the number of results per year.
- ★ 3. Narrow to the year of death within the timeline. Usually there are only limited number of obituaries within a year.
- ★ 4. Scroll through the results list.
- ★ 5. If you need to narrow your search even more, try adding a first name. When entering first names, keep in mind that variations that might be used e.g., William, Bill, Will, etc.
- ★ 6. Lastly, if you need to further limit your results, try entering personal details, such as a person's occupation, the name of a spouse or child, the town or city in which the person lived, or even the name of a school the person attended.

HeritageHub - Key Collections

- U.S. obituaries and death notifications
- Social Security Death Index




<u>This Photo</u> by Unknown Author is licensed under <u>CC BY-SA</u>



This Photo by Unknown Author is licensed under CC BY-SA


HeritageHub – Sample Search



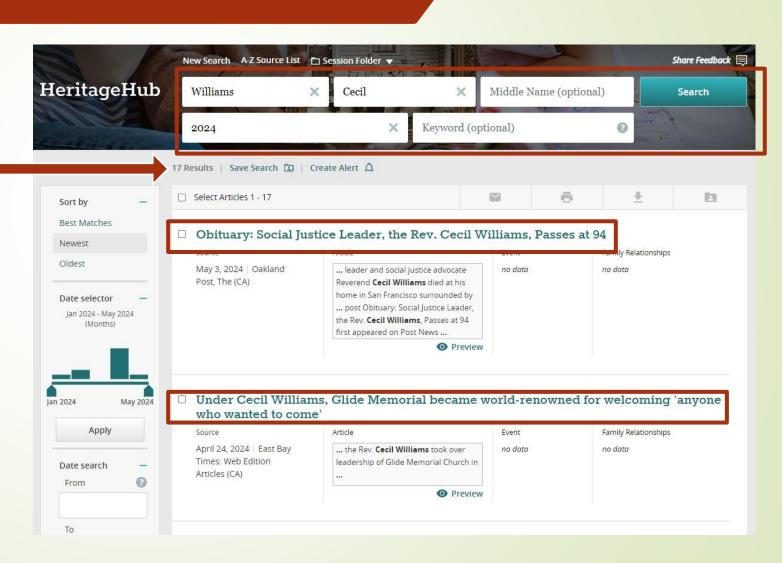
Reverend Cecil Williams, local pastor, community leader/activist



HeritageHub – Sample Search



Reverend Cecil Williams, local pastor, community leader/activist



Genealogy Resources at the Library

- General Collections & Humanities Center's Genealogy Collection (3rd Floor)
- Magazines & Newspaper Center (5th Floor)
- San Francisco History Center (6th Floor)

